
On-off/soft-start valves HE/HEE/HEP/HEL, D series

FESTO





Туре		Size	Pneumatic connection									Press regula [bar]	ure ation ra	nge	Grade of filtration				
			M5	M7	G¹∕8	G¹⁄4	G3/8	G½2	G ³ /4	G1	QS4	QS6	0.5 7	0.5 12	2.5 12	0.01	1	5	40
Service units																		_	
FRC/FRCS		Micro				_	_	_	_	_				Ι_	Ι_	_	_		_
TRE/TRES		Mini	-	-				_	_	_	_	_		-	_	_	_		
		Midi	_	_	-					_	_	_			_	_	_		
		Maxi	_	_	_	_	_				_	_			_	_	_		
	<u> </u>	ιτιαλί		1	I			_	_	_	I				1			_	_
Service unit com	binations																		
FRC-K	Ω 1	Micro	_																
		Mini	_	_			_	_	_	_	_	_	_			_	_	_	
		Midi	_	_	_				_	_	_	_	_			_	_	_	
		Maxi	_	_	_	_	_			_	_	_	_			_	_	_	
LFR-K	Ω.	Micro	_																
LFRS-K		Mini	_	_			_	_	_	_	_	_	_			_	_	_	
Lino R		Midi	_	_	-				_	_	_	_	_			_	_	_	
	Ĭ	Maxi	_	_	_	_	_			_	_	_	_			_	_	_	
	*	Muxi												_					
Individual device) C																		
Filter	Ω	Micro				_	_	_	_	_				l -	_	_	_		_
regulators		Mini	_	_		-		_	_	_	_	_			_	_	_		-
LFR/LFRS		Midi	_	_	_					_	_	_			_	_	_		
,	Ū	Maxi	_	_	_	_	_		•		_	_			_	_	_		
	•																		
Filters		Micro		-		_	_	_	-	_	•	•	-	-	_	-	_		-
LF		Mini	_	_				_	_	_	_	_	_	-	_	_	_		
	I	Midi	_	_	_					_	_	_	_	-	_	_	_		
	Ų.	Maxi	-	-	-	-	_				-	-	-	-	_	_	_		
Fine and micro	\sim	Micro	_	1	1	I	I	I	I .	I	1	1	1	1	1	1	I	I	1
filters		Mini	_	_				-	-	-	-	-	_	-	_			-	_
LFMA/LFMB		Midi	-	-	-					-	-	-	-	-	-	•		-	-
	(N)	Maxi	-	-	-	-	-				-	-	-	-	-	•		-	-
Active carbon		Micro	-	1	1	1	1	1	I	1	1	T.	1	1	1	T.	1	1	T.
filters		Mini	-	-	-			-	-	-	-	-	-	-	-	-	_	-	_
LFX		Midi	-	-	-					-	-	-	-	-	-	-	-	-	-
	Ů	Maxi	-	-	-	-	-				-	-	-	-	-	-	_	_	-
Filter		Micro	-																
combinations		Mini	-	-	•			-	-	-	-	-	-	-	-			-	-
LFMBA		Midi	-	-	-					-	-	-	-	-	-			-	-
	H	Maxi	-	-	-	-	-				-	-	-	-	-	•		-	-
		1	1	1	1	I .	I .	I .	l .	I .	1	l .	1	1	1	l .	I .	I .	l
Pressure		Micro		-	•	-	-	-	-	-	•	•	•	-	-	-	-	-	-
regulators		Mini	-	-	-			-	-	-	-	-	•	•	-	-	-	-	-
LR/LRS		Midi	-	-	-					-	-	-	•	•	-	-	-	-	-
		Maxi	_	-	-	-	-		-		-	-			-	-	_	_	-



Туре	Size	Bowl g	guard	Conde	nsate di	rain	Pressu indica		Actuat	tor lock	Supply	y voltage	e	Options			→ Page/ Internet
		Metal bowl guard	Plastic bowl	Manual rotary	Semi-automatic	Fully automatic	With pressure gauge	Without pressure gauge	Rotary knob with detent	Rotary knob with integrated lock	24 V DC	110 V AC	230 V AC	Directly actuated pressure regulator with integrated return flow function	Pilot actuated pressure regulator with integrated return flow function	Differential pressure indicator	
Service units																	
FRC/FRCS	Micro	-				-				-	-	-	-	-	-	-	frc
	Mini		-		-						-	-	-	-	-	-	
	Midi		-		-						-	-	-	-	-	-	
	Maxi		-		-	•	•	•			-	-	-			-	
Service unit con	nbination	S															
FRC-K	Micro	-															frc
	Mini		_		-		•	_		_	•	_	_	_	-	_	
	Midi		_		-			-		_		_	-	_	_	_	
	Maxi		_		-			-		_		_	_			_	
LFR-K	Micro	_															lfr
LFRS-K	Mini		-		-		•	-				-	-	_	_	_	
	Midi		_		-	•		-				_	-	_	_	_	
	Maxi		_		_			_				_	_				
Individual device	es																
Filter	Micro	-			•	-				_	-	-	-	_	-	-	lfr
regulators	Mini		-		-						-	-	-	-	-	-	
LFR/LFRS	Midi		-		-						-	-	-	-	-	-	
	Maxi		-	•	-		•	-		•	-	-	-			-	
	I.	ļ	ļ	ļ					ļ.	ļ			l .	1			
Filters	Micro	-				-	-	-	-	-	-	-	-	-	-	-	lf
LF	Mini		-		-		-	-	-	-	-	-	-	-	-	-	
	Midi		-		-		-	-	-	-	-	-	-	-	-	-	
	Maxi		-		-		-	-	-	-	-	-	-	-	-	-	
Fine and micro	Micro	-															lfma, lfmb
filters	Mini		-		-		-	-	-	-	-	-	-	-	-		
LFMA/LFMB	Midi		-		-		-	-	-	-	-	-	-	-	-		
	Maxi		-		-		-	-	-	-	-	-	-	-	-		
Active carbon	Micro	-															lfx
filters	Mini		-	-	-	-	-	-	-	-	-	-	-	-	-	-	
LFX	Midi		-	-	-	-	-	-	-	-	-	-	-	-	-	-	
	Maxi		-	-	-	-	-	-	-	-	-	-	-	-	-	-	
Filter	Micro	-													· 	·	lfmba
combinations	Mini		-		-		-	-	-	-	-	-	-	-	-		
LFMBA	Midi		-		-		-	-	-	-	-	-	-	-	-		
	Maxi		-		-		-	-	-	-	-	-	-	-	-		
D				1			T -			1					1 1		
Pressure	Micro	-	-	-	-	-	-	-	-	-	-	-	-	_	-	_	lr
regulators	Mini	-	-	-	-	-	-	-	-	-	-	-	-	-	-	-	
LR/LRS	Midi	-	-	-	-	-	-	•	-	-	-	-	-	-	-	-	
	Maxi	-	-	-	-	-					-	-	-			-	



Туре		Size	Pneumat connection										Pressure regulatio [bar]	
													0.5	0.5
			M5	M7	G½8	G1/4	G3/8	G½	G3/4	G1	QS4	QS6	7	12
Individual devic	es		I											
Pressure		Micro	-			_			1		1	I		
regulators		Mini	-	-	-		-	-	-	-	-	-	-	-
LRB/LRBS	1070	Midi	-	-	-	-		-	-	-	_	-		
Droccuro		Maxi	-											
Pressure regulator		Micro Mini	_	_	_			_	_	_	_	_		•
combinations		Midi				-								
LRB-K	070	Maxi	_	-	-	_			-	-	-	-		
FVD-I/		INIANI	_											
Lubricators	4	Micro	-		-	_	_	_	_	_			_	_
LOE		Mini	_					_	_	_	_	_	_	_
		Midi	_	_	_	_	_			_	_	_	_	_
		Maxi	_	_	_	_	_		_		_	_	_	_
		maxi						_	_	_				
On-off valves	8	Micro	_											
HE		Mini	-	-				_	-	-	-	-	-	-
		Midi	_	-	_					_	_	-	_	_
		Maxi	_	_	_	_	_				_	_	_	_
On-off valves,	€	Micro	-	<u>I</u>										
electrical		Mini	-	-				-	_	-	_	-	-	-
HEE		Midi	-	-	-					-	-	-	-	-
		Maxi	-	_	_	_	_				_	-	-	-
On-off valves,	(E)	Micro	-											1
pneumatic		Mini	-	-				-	-	-	_	-	-	-
HEP		Midi	-	-	_					_	_	-	-	-
		Maxi	-	-	_	_	_				_	-	-	-
Soft-start	(3)	Micro	-						I		I	I.		
valves		Mini	-	-				-	_	-	_	_	-	-
HEL		Midi	-	-	-					-	_	-	-	-
		Maxi	-	ı	-	-	-				-	-	-	-
	-													
Membrane air		Micro	-											
dryers		Mini	-											
LDM1		Midi	-		Т	Т	Т	Т	T	Т	T	ı		
	\cup	Maxi	-	-	-	-	-				-	-	-	-
D 11	_													
Branching		Micro	-		_	_	_		1		1			
modules		Mini	-	-		-	-	-	_	-	-	-	-	-
FRM		Midi	-	-	_	•	•	-	-	_	_	-	-	-
	_	Maxi	-	-	_	_	_		•		_	-	-	-
Distributor		Micro	-	-	_	_	_	_	-	_	_	-	-	-
block		Mini	-	-	-	-	-	-	-	-	_	-	-	-
FRZ		Midi	-	-	-	-	-	-	-	-	-	-	-	-
		Maxi	-	-	-	-	-	-	-	-	-	-	-	-



Туре	Size	Bowl guar	rd	Pressure i	indication	Actuator l	ock	Supply vo	ltage		Options		→ Page/ Internet
		Metal bowl guard	Plastic bowl	With pressure gauge	Without pressure gauge	Rotary knob with detent	Rotary knob with integrated lock	24 V DC	110 V AC	230 V AC	Non-return function	Pressure switch	
Individual device	es												
Pressure	Micro	-											lrb
regulators	Mini	-	-	-				-	-	-	-	-	
LRB/LRBS	Midi	-	-	-				-	-	-	-	-	
	Maxi	-	-										
Pressure	Micro	-				1	1	1	1				lrb
regulator	Mini	-	-	-			-	-	-	-	-	-	
combinations	Midi	-	-	-			-	-	-	-	-	-	
LRB-K	Maxi	-	-										
Lubricators	Micro	_		_		_	_	_	_	_	_	_	loe
LOE	Mini		_	_	_	_	_	_	_	_	_	_	100
202	Midi	-	_	_	_	_	_	_	_	_	_	_	
	Maxi	-	_	_	_	_	_	_	_	_	_	_	
	maxi				_								
On-off valves	Micro	_											6
HE	Mini	-	-	_			_	_	_	_	_	_	
	Midi	-	-	-			_	_	_	-	-	-	_
	Maxi	-	-	-			_	-	-	-	-	-	
On-off valves,	Micro	-			1					1		1	12
electrical	Mini	-	-	-		-	-			•	-	-	
HEE	Midi	-	-	-		-	-			-	-	-	
	Maxi	-	-	-		-	-		•	•	-	-	
On-off valves,	Micro	-											18
pneumatic	Mini	-	-	-		-	-	-	-	-	-	-	
HEP	Midi	-	-	-		-	-	-	-	-	-	-	
	Maxi	-	-	-		-	-	-	-	-	-	-	
Soft-start	Micro	-		_	1			1		1	_	1	24
valves	Mini	-	_	_	•	-	-	_	-	_	-	_	_
HEL	Midi	-	-	-	-	-	-	-	-	-	-	-	-
	Maxi	_	_	_		-	_	_	_	_	_	_	
Membrane air	Micro	_											ldm1
dryers	Mini	_											IUIIII
LDM1	Midi	_											-
-Simi	Maxi	_	_	_		_	_	_	_	_	_	_	-
	πιαλί		1	1		1	1		1	1	1	1	1
Branching	Micro	_											frm
modules	Mini	_	_	_	•	-	_	_	_	_	•	•	1
FRM	Midi	_	_	_		_	_	_	_	_			1
	Maxi	-	-	-	-	-	-	-	_	-	-	-	1
Distributor	Micro	_	-	_		-	_	-	_	-	-	-	frz
block	Mini	_	_	_		_	_	_	_	_	_	_	1
FRZ	Midi	-	-	-	-	-	-	-	_	-	-	-	1
	Maxi	-	-	-	-	_	_	_	_	-	-	_	1

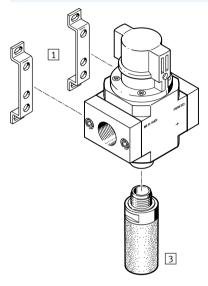
On-off valves HE, D series, metal design Peripherals overview

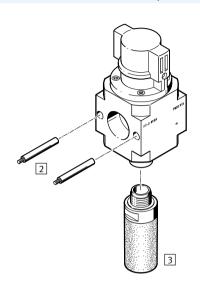


Mini/Midi/Maxi

Individual unit with connection plates

Individual unit without connection plates, for service unit combination



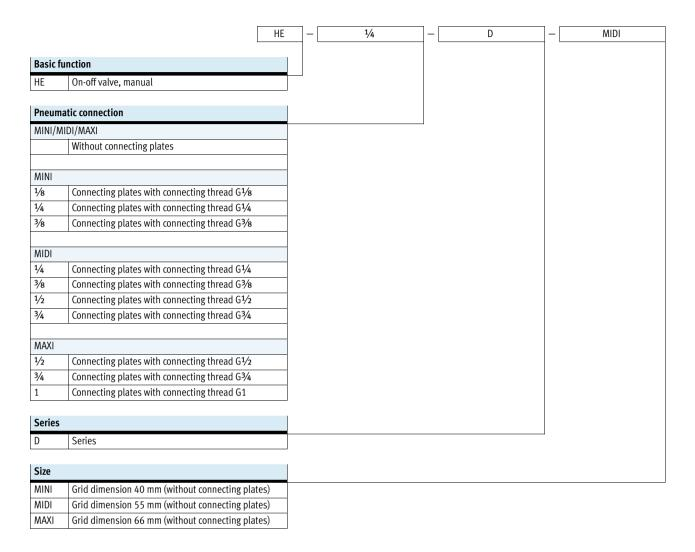


Mounting attachments and accessories					
	Individual unit		Combination		→ Page/
	with connection	without connection	with connection	without connection	Internet
	plates	plates	plates	plates	
Mounting bracket	_		_		hfoe-d
HFOE	-	_	-	-	
2 Threaded pin (included in scope of delivery)	_	_			frb-d
FRB	_	_	-	-	
3 Silencer		•			35
U	_	_	_	_	

On-off valves HE, D series, metal design



Type codes



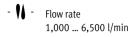
On-off valves HE, D series, metal design



Technical data

Function





Temperature range −10 ... +60 °C

Operating pressure 0 ... 16 bar



- 3/2-way manual shut-off valve
- The unit is vented when switched
- Ducted exhaust possible via a threaded connection
- The switching position is recognis-
- Commercially available padlock can be used for security

General technical data													
Size	Mini				Midi					Maxi			
Pneumatic connection 1, 2	G1/8	G1/4	G3/8	_1)	G1/4	G3/8	G1/2	G3/4	_1)	G1/2	G3/4	G1	_1)
Pneumatic connection 3	G1/8	G ¹ / ₈ G ³ / ₈								-		'	
Design	Piston	spool val	ve										
Actuation type	Manua	ıl											
Type of mounting	Via acc	essories											
	In-line	installati	on										
Assembly position	Any												
Air purity class at the output	Compr	essed air	in accorda	ance with	SO 8573	3-1:2010	7:4:4]						
	Inert g	ases											
Valve function	3/2-wa	ay valve, o	louble sol	enoid									
Manual override	None												
Exhaust function	No flow	No flow control											
Direction of flow	Non-re	versible											
Sealing principle	Soft												

¹⁾ Without connecting plates $\cdot \, \| \cdot \, \, \text{ Note: This product conforms to ISO } \, 1179\text{-}1 \, \text{ and to ISO } \, 228\text{-}1$

Flow rate characteristic values										
Size	Mini			Midi				Maxi		
Pneumatic connection 1, 2	G1/8	G1/4	G3/8	G1/4	G3/8	G ¹ / ₂	G3/4	G ¹ / ₂	G3/4	G1
Standard nominal flow rate qnN ¹⁾ [l/min]										
In main flow direction 1 2	1,000	1,500	1,600	2,600	3,200	3,600	3,800	5,600	6,000	6,500
C value [l/s*bar]										
In main flow direction 1 2	4.4	7.2	7.5	9.9	15.7	17	17.3	23.7	26.8	25.9
b value										
In main flow direction 1 2	0.44	0.28	0.27	0.45	0.3	0.3	0.42	0.32	0.35	0.37

¹⁾ Measured at p1 = 6 bar and $\Delta p = 1$ bar.

On-off valves HE, D series, metal design Technical data



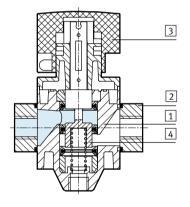
Operating and environmental condition	s
Operating pressure [bar]	016
Operating medium	Compressed air in accordance with ISO 8573-1:2010 [7:4:4]
	Inert gases
Note on operating/pilot medium	Operation with lubricated medium possible (in which case lubricated operation will always be required)
Ambient temperature [°C]	-10 +60
Temperature of medium [°C]	-10 +60
Corrosion resistance class CRC ¹⁾	2
Certification	Germanischer Lloyd

¹⁾ Corrosion resistance class CRC 2 to Festo standard FN 940070
Moderate corrosion stress. Indoor applications in which condensation may occur. External visible parts with primarily decorative requirements for the surface and which are in direct contact with the ambient atmosphere typical for industrial applications.

Weight [g]			
Size	Mini	Midi	Maxi
On-off valve	192	511	796

Materials

Sectional view

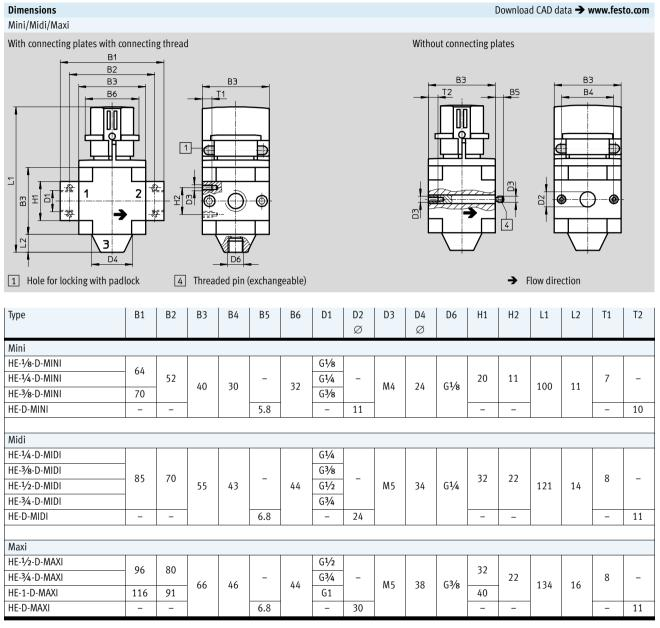


On-off valve		
1 Housing		Die-cast aluminium
2 Connecting pla	ates	Die-cast zinc
3 Rotary knob		PA
4 Piston		Stainless steel
- Seals		NBR
Note on materials		RoHS-compliant

On-off valves HE, D series, metal design



Technical data



 $^{\|\}cdot\|$ Note: This product conforms to ISO 1179-1 and to ISO 228-1

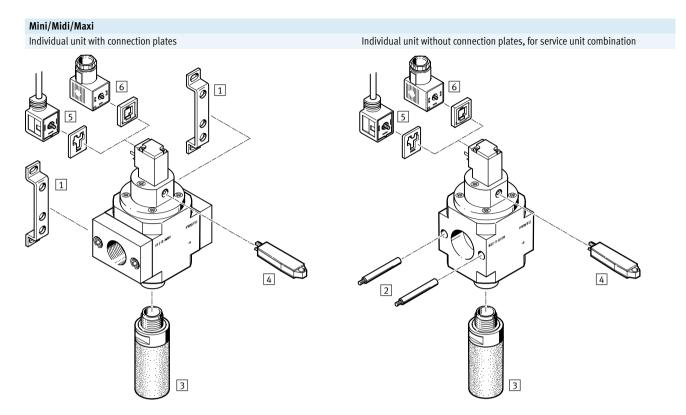
On-off valves HE, D series, metal design Technical data



Ordering da	ta			
	e, normally closed			
Size	Connection	Part No.	Туре	
Without con	necting plates			
Mini	-	170681	HE-D-MINI	
Midi	-	170682	HE-D-MIDI	
Maxi	-	170683	HE-D-MAXI	
Mini Connecting p	G ¹ /8	162806	HE-½-D-MINI	
Connecting	olates with connecting the	read		
	G1/4	162807	HE-1/4-D-MINI	
	G3/8	162808	HE-3/8-D-MINI	
Midi	G1/4	186513	HE-1/4-D-MIDI	
	G3/8	162809	HE-3/8-D-MIDI	
	G1/2	162810	HE-1/2-D-MIDI	
	G3/4	162811	HE-3/4-D-MIDI	
Maxi	G½	186514	HE-1/2-D-MAXI	
	G3/4	162812	HE-3/4-D-MAXI	
	G1	162813	HE-1-D-MAXI	

On-off valves HEE, D series, metal design Peripherals overview



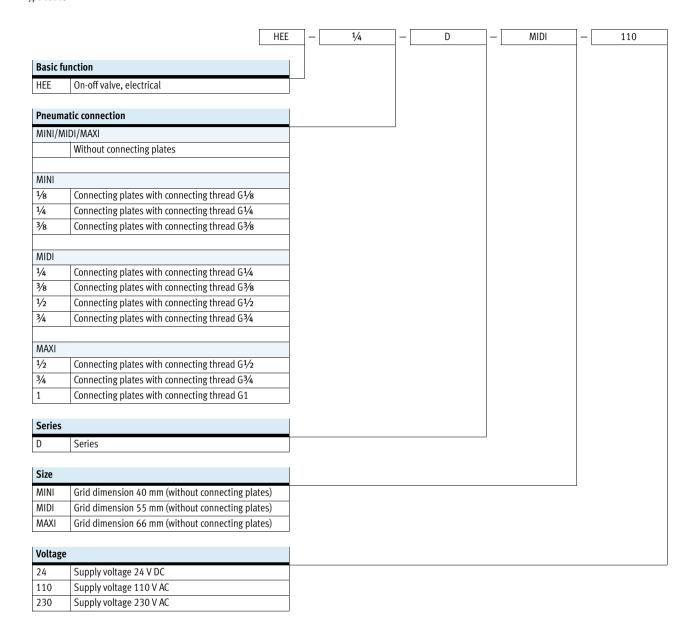


Mou	nting attachments and accessories					
		Individual unit		Combination		→ Page/
		with connection	without connection	with connection	without connection	Internet
		plates	plates	plates	plates	
1	Mounting bracket	_		_		hfoe-d
	HFOE	-	_	-	_	
2	Threaded pin (included in scope of delivery)			_	_	frb-d
	FRB	_	_	-	_	
3	Silencer			_	_	35
	U	_	_	_	_	
4	Manual override tool, non-detenting	_	_	•	_	-
	AHB-MD/MF/MY	_	_	_	_	
5	Plug socket with cable	_	_	_	_	35
	KMEB-1	_	_	_	_	
6	Plug socket	•	•	_	_	35
	MSSD-EB	_	_	_	_	

On-off valves HEE, D series, metal design



Type codes



On-off valves HEE, D series, metal design

FESTO

Technical data

Function



Flow rate 1,000 ... 6,500 l/min

Temperature range −10 ... +60 °C

Operating pressure 2.5 ... 16 bar



- Electrical on-off valve for pressurising and venting pneumatic installations
- With solenoid coil without plug socket
- Three voltage ranges can be selected
- Ducted exhaust possible via a threaded connection with silencer
- Manual override via pushing and detenting (using override tool AHB-MD/MF/MV)
- Solenoid head can be repositioned by 4 x 90°

General technical data													
Size	Mini Midi Maxi												
Pneumatic connection 1, 2	G ¹ /8	G ¹ / ₈ G ¹ / ₄ G ³ / ₈ G ¹ / ₁ G ³ / ₈ G ¹ / ₂ G ³ / ₄ G ¹ / ₁						G1/2	G3/4	G1	_1)		
Pneumatic connection 3	G1/8				G1/4					G3/8			
Design	Piston s	pool valv	re										
Actuation type	Electrica	Electrical											
Type of mounting	Via acce	Via accessories											
	In-line installation												
Assembly position	Any	Any											
Air purity class at the output	Compressed air in accordance with ISO 8573-1:2010 [7:4:4]												
	Inert gases												
Valve function	3/2-way	/ valve, si	ingle soler	noid, clos	ed								
Signal status display	Via acce	essories											
Manual override	Detenti	ng											
Exhaust function	No flow	control											
Type of reset	Mechan	ical sprir	ng										
Type of control	Piloted	Piloted											
Direction of flow	Non-rev	ersible											
Sealing principle	Soft	Soft											

- Without connecting plates
 Note: This product conforms to ISO 1179-1 and to ISO 228-1

Electrical data							
Coil characteristics	24	24 V DC: 3.0 W; perm. voltage fluctuations ±10%					
	110	10 V AC: 50/60 Hz; pick-up power 5.0 W; holding power 3.7 W; perm. voltage fluctuations ±10%					
	230	230 V AC: 50/60 Hz; pick-up power 5.0 W; holding power 3.7 W; perm. voltage fluctuations –14%/+10%					
Electrical connection		Plug to EN 175301-803, type C					
Protection class for soler	noid coil	IP65					
Duty cycle	[%]	100					

On-off valves HEE, D series, metal design Technical data



Flow rate characteristic values										
Size	Mini			Midi				Maxi		
Pneumatic connection 1, 2	G1/8	G1/4	G3/8	G1/4	G3/8	G1/2	G3/4	G1/2	G3/4	G1
Standard nominal flow rate qnN ¹⁾ [l/r	nin]									
In main flow direction 1 2	1,000	1,500	1,600	2,600	3,200	3,600	3,800	5,600	6,000	6,500
In relief direction 2 3	1,000			2,000				3,000		
C value [l/s*bar]										
In main flow direction 1	4.4	7	7.3	9.7	15.7	17	17.3	24.2	28	27.6
b value										
In main flow direction 1	0.44	0.31	0.28	0.47	0.33	0.3	0.41	0.3	0.32	0.32

¹⁾ Measured at p1 = 6 bar and Δp = 1 bar.

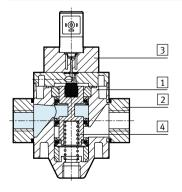
Operating and environmental condition	Operating and environmental conditions										
Supply voltage	24 V DC	110 V AC	230 V AC								
Operating pressure [bar]	2.5 16	2.5 16									
Operating medium Compressed air in accordance with ISO 8573-1:2010 [7:4:4]											
	Inert gases										
Note on operating/pilot medium	Operation with lubricated medium possible (in which case lubricated operation will always be required)										
Ambient temperature [°C]	-10 +60										
Temperature of medium [°C]	-10 +60										
Corrosion resistance class CRC ¹⁾	2	2									
CE marking (see declaration of	-	To EU Low Voltage Directive									
conformity)											
Certification	Germanischer Lloyd		-								

¹⁾ Corrosion resistance class CRC 2 to Festo standard FN 940070
Moderate corrosion stress. Indoor applications in which condensation may occur. External visible parts with primarily decorative requirements for the surface and which are in direct contact with the ambient atmosphere typical for industrial applications.

Weight [g]			
Size	Mini	Midi	Maxi
On-off valve	223	500	800

Materials

Sectional view

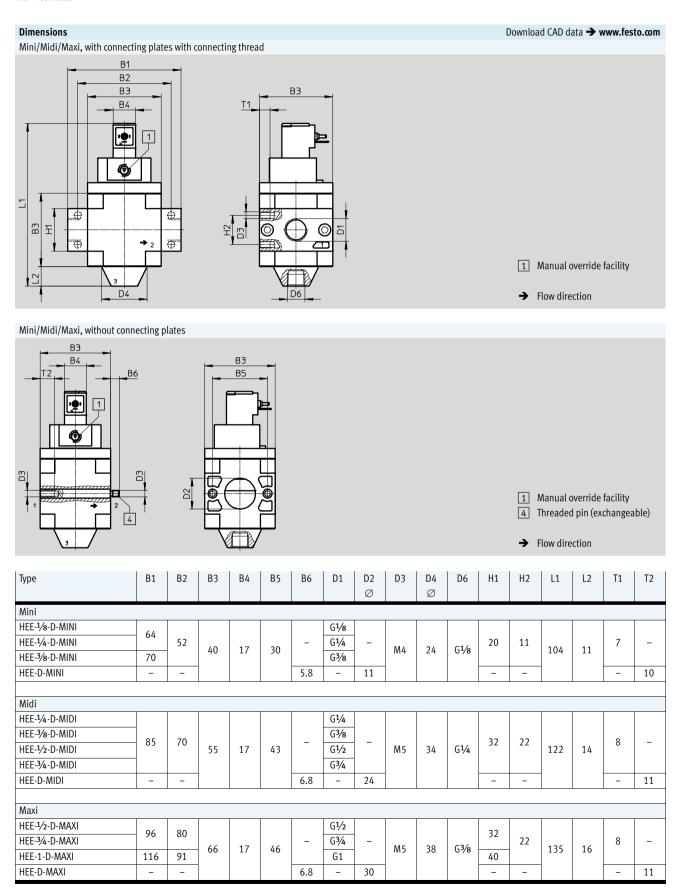


On-c	On-off valve								
1	Housing	Die-cast aluminium							
2	Connecting plates	Die-cast zinc							
3	Solenoid and intermediate plate	PA							
4	Piston	Stainless steel							
-	Seals	NBR							
Note	on materials	RoHS-compliant							

On-off valves HEE, D series, metal design



Technical data



^{· ♦} Note: This product conforms to ISO 1179-1 and to ISO 228-1

On-off valves HEE, D series, metal design Technical data



Ordering dat	a						
3/2-way valv	e, normally closed						
Size	Connection	24 V DC		110 V AC		230 V AC	
		Part No.	Туре	Part No.	Туре	Part No.	Туре
Without conn	ecting plates						
Mini	-	172956	HEE-D-MINI-24	172957	HEE-D-MINI-110	172958	HEE-D-MINI-230
Midi	-	172959	HEE-D-MIDI-24	172960	HEE-D-MIDI-110	172961	HEE-D-MIDI-230
Maxi	-	172962	HEE-D-MAXI-24	172963	HEE-D-MAXI-110	172964	HEE-D-MAXI-230
Mini	G ¹ / ₈ G ¹ / ₄	165068 165071	HEE-1/8-D-MINI-24 HEE-1/4-D-MINI-24	165069 165072	HEE-½-D-MINI-110 HEE-¼-D-MINI-110	165070 165073	HEE-1/8-D-MINI-230 HEE-1/4-D-MINI-230
WIIII			, .		* * * * * * * * * * * * * * * * * * * *		•
	G3/8	165074	HEE-3/8-D-MINI-24	165075	HEE-3/8-D-MINI-110	172940	HEE-3/8-D-MINI-230
Midi	G1/4	186515	HEE-1/4-D-MIDI-24	186517	HEE-1/4-D-MIDI-110	186516	HEE-1/4-D-MIDI-230
	G3/8	172941	HEE-3/8-D-MIDI-24	172942	HEE-3/8-D-MIDI-110	172943	HEE-3/8-D-MIDI-230
	G ¹ / ₂	172944	HEE-1/2-D-MIDI-24	172945	HEE-1/2-D-MIDI-110	172946	HEE-1/2-D-MIDI-230
	G3/4	172947	HEE-3/4-D-MIDI-24	172948	HEE-3/4-D-MIDI-110	172949	HEE-3/4-D-MIDI-230
Maxi	G ¹ / ₂	186518	HEE-1/2-D-MAXI-24	186520	HEE-1/2-D-MAXI-110	186519	HEE-1/2-D-MAXI-230
	G3/4	172950	HEE-3/4-D-MAXI-24	172951	HEE-3/4-D-MAXI-110	172952	HEE-3/4-D-MAXI-230
	G1	172953	HEE-1-D-MAXI-24	172954	HEE-1-D-MAXI-110	172955	HEE-1-D-MAXI-230

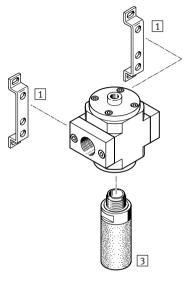
On-off valves HEP, D series, metal design Peripherals overview

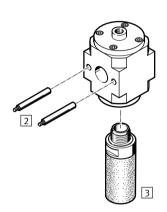


Mini/Midi/Maxi

Individual unit with connection plates

Individual unit without connection plates, for service unit combination



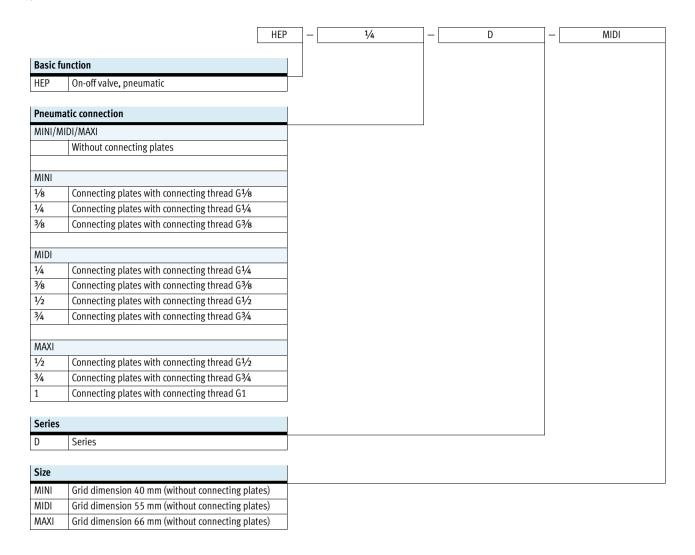


Mounting attachments and accessories	· · · · · · · · · · · · · · · · · · ·										
	Individual unit		Combination	→ Page/							
	with connection	without connection	with connection	without connection	Internet						
	plates	plates	plates	plates							
Mounting bracket	_		_		hfoe-d						
HFOE	-	_	-	_							
2 Threaded pin (included in scope of delivery)			_	_	frb-d						
FRB	_	_	_	_							
3 Silencer	_	_	•	_	35						
U	•	-	•								

On-off valves HEP, D series, metal design



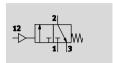
Type codes

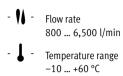


On-off valves HEP, D series, metal design Technical data

FESTO

Function





Operating pressure 0 ... 16 bar



• Pneumatically actuated on-off valve for pressurising and venting pneumatic installations

• The valve can be used as a single unit or in combination with other D series modules

General technical data													
Size	Mini	Mini Midi							Maxi				
Pneumatic connection 1, 2	G½ G½	G3/8	_1)	G1/4	G3/8	G1/2	G3/4	_1)	G1/2	G3/4	G1	_1)	
Pneumatic connection 3	G1/8	G1/8						·	G3/8	•			
Pilot air connection 12	G1/8								•				
Design	Piston spool	Piston spool valve											
Actuation type	Pneumatic	Pneumatic											
Type of mounting	Via accessories												
	In-line installation												
Assembly position	Any	Any											
Air purity class at the output	Compressed air in accordance with ISO 8573-1:2010 [7:4:4]												
	Inert gases												
Valve function	3/2-way valv	e, single sol	enoid, clos	ed									
Manual override	None												
Exhaust function	No flow contr	ol											
Type of actuation	Mechanical s	pring											
Direction of flow	Non-reversib	e											
Sealing principle	Soft	Soft											

¹⁾ Without connecting plates

Note: This product conforms to ISO 1179-1 and to ISO 228-1

On-off valves HEP, D series, metal design Technical data



Flow rate characteristic values										
Size	Mini			Midi				Maxi		
Pneumatic connection 1, 2	G1/8	G1/4	G3/8	G1/4	G3/8	G1/2	G3/4	G1/2	G3/4	G1
Standard nominal flow rate qnN ¹⁾ [l/	min]									
In main flow direction 1 2	1,000	1,500	1,600	2,600	3,500	3,900	4,100	5,600	6,000	6,500
In relief direction 2 3	800			1,900				2,400		
C value [l/s*bar]										
In main flow direction 1 2	4.3	7.2	7.7	10.1	15.5	16.6	16.2	24.2	28	27.6
b value										
In main flow direction 1 2	0.48	0.34	0.3	0.46	0.33	0.4	0.47	0.3	0.32	0.32

¹⁾ Measured at p1 = 6 bar and Δp = 1 bar.

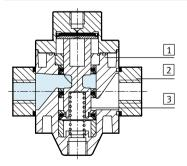
Operating and environmen	Operating and environmental conditions								
Operating pressure	[bar]	0 16							
Pilot pressure	[bar]	316							
Operating medium		Compressed air in accordance with ISO 8573-1:2010 [7:4:4]							
		Inert gases							
Note on operating/pilot med	dium	Operation with lubricated medium possible (in which case lubricated operation will always be required)							
Ambient temperature	[°C]	-10 +60							
Temperature of medium	[°C]	-10 +60							
Corrosion resistance class C	:RC ¹⁾	2							
Certification		Germanischer Lloyd							

¹⁾ Corrosion resistance class CRC 2 to Festo standard FN 940070
Moderate corrosion stress. Indoor applications in which condensation may occur. External visible parts with primarily decorative requirements for the surface and which are in direct contact with the ambient atmosphere typical for industrial applications.

Weight [g]								
Size	Mini	Midi	Maxi					
On-off valve	223	500	800					

Materials

Sectional view

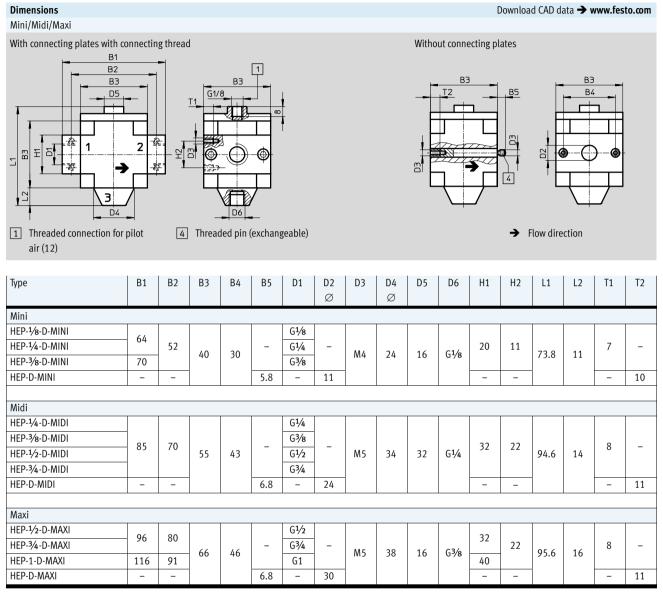


On-off valve								
1 Housing	Die-cast aluminium							
2 Connecting plates	Die-cast zinc							
3 Piston	Stainless steel							
- Seals	NBR							
Note on materials	RoHS-compliant							

On-off valves HEP, D series, metal design



Technical data



[♦] Note: This product conforms to ISO 1179-1 and to ISO 228-1

On-off valves HEP, D series, metal design Technical data



Ordering data	a		
	e, normally closed		
Size	Connection	Part No.	Туре
With connecti	ing plates		
Mini	-	193242	HEP-D-MINI
Midi	-	193249	HEP-D-MIDI
Maxi	-	193257	HEP-D-MAXI
Connecting p	lates with connecting thr	read	
Mini	G1/8	193243	HEP-1/8-D-MINI
	G1/4	193244	HEP-1/4-D-MINI
	G3/8	193245	HEP-3/8-D-MINI
Midi	G1/4	193250	HEP-1/4-D-MIDI
	G3/8	193251	HEP-3/8-D-MIDI
	G ¹ / ₂	193252	HEP-1/2-D-MIDI
	G3/4	193253	HEP-3/4-D-MIDI
Maxi	G ¹ / ₂	193258	HEP-1/2-D-MAXI
	G3/4	193259	HEP-3/4-D-MAXI
	G1	193260	HEP-1-D-MAXI

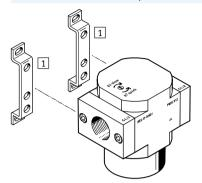
Soft-start valves HEL, D series, metal design Peripherals overview

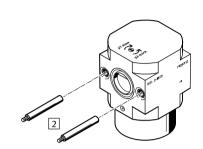


Mini/Midi/Maxi

Individual unit with connection plates

Individual unit without connection plates, for service unit combination



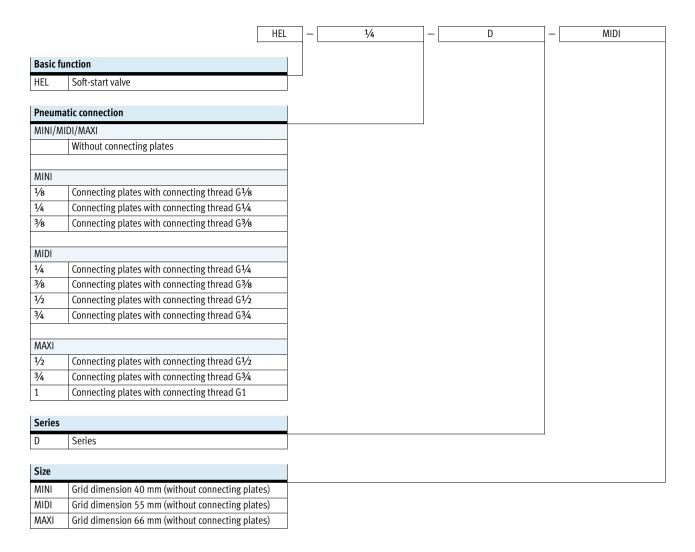


Mounting attachments and accessories										
	Individual unit		Combination	→ Page/						
	with connection	without connection	with connection	without connection	Internet					
	plates	plates	plates	plates						
Mounting bracket	•		_		hfoe-d					
HFOE	-	_	-	_						
2 Threaded pin (included in scope of delivery)			_	_	frb-d					
FRB	_	_	•	-						

Soft-start valves HEL, D series, metal design



Type codes

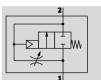


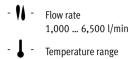
Soft-start valves HEL, D series, metal design



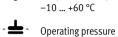
Technical data

Function





3 ... 16 bar





The duration of the pressure build-up is adjusted using the restrictor attached to the valve cap.

The output pressure p2 rises slowly in accordance with the restrictor setting. The main seat opens when the switch-through pressure is reached.

- Pneumatically actuated soft-start valve for slowly pressurising and venting pneumatic systems (for use with on-off valves HE and HEE)
- Drives are moved slowly and safely to their initial positions
- Sudden and erratic movements are avoided
- Pressure switching approx. 50% of input pressure
- Adjustable switching time delay

General technical data													
Size	Mini	Mini Midi					Maxi	Maxi					
Pneumatic connection 1, 2	G1/8	G1/4	G3/8	_1)	G1/4	G3/8	G1/2	G3/4	_1)	G1/2	G3/4	G1	_1)
Design	Piston	spool val	ve										
Actuation type	Pneum	atic											
Type of mounting	Via acc	essories											
	In-line installation												
Assembly position	Any	Any											
Air purity class at the output	Compressed air in accordance with ISO 8573-1:2010 [7:4:4]												
	Inert gases												
Valve function	2/2-wa	y valve, s	ingle sole	noid, clos	ed								
Manual override	None												
Exhaust function	Flow co	ntrol											
Reset method	Mechai	nical spri	ng										
Type of actuation	Direct	Direct											
Direction of flow	Non-re	Non-reversible											
Sealing principle	Soft	Soft											

¹⁾ Without connecting plates

Note: This product conforms to ISO 1179-1 and to ISO 228-1

Flow rate characteristic values										
Size	Mini			Midi				Maxi		
Pneumatic connection 1, 2	G1/8	G1/4	G3/8	G1/4	G3/8	G1/2	G3/4	G1/2	G3/4	G1
Standard nominal flow rate qnN ¹⁾ [l/	min]									
In main flow direction 1 2	1,000	1,500	1,600	2,600	3,200	3,600	3,800	5,600	6,000	6,500
C value [l/s*bar]										
In main flow direction 1 2	4.5	7.1	7.6	9	16.5	19.8	20.5	26.9	33.9	28.3
b value										
In main flow direction 1	0.46	0.41	0.3	0.59	0.39	0.37	0.48	0.36	0.38	0.54

¹⁾ Measured at p1 = 6 bar and Δp = 1 bar.

Soft-start valves HEL, D series, metal design Technical data



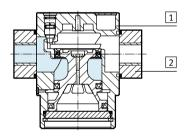
Operating and environmental conditions									
Operating pressure [bar]	316								
Operating medium	Compressed air in accordance with ISO 8573-1:2010 [7:4:4]								
	Inert gases								
Note on operating/pilot medium	Operation with lubricated medium possible (in which case lubricated operation will always be required)								
Ambient temperature [°C]	-10 +60								
Temperature of medium [°C]	-10 +60								
Corrosion resistance class CRC ¹⁾	2								
Certification	Germanischer Lloyd								

Corrosion resistance class CRC 2 to Festo standard FN 940070
Moderate corrosion stress. Indoor applications in which condensation may occur. External visible parts with primarily decorative requirements for the surface and which are in direct contact with the ambient atmosphere typical for industrial applications.

Weight [g]			
Size	Mini	Midi	Maxi
Soft-start valve	126	270	394

Materials

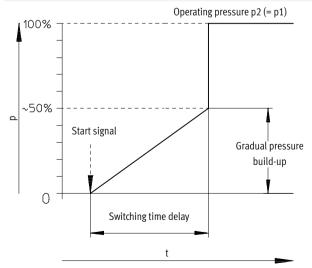
Sectional view



Soft-start valve							
1 Housing	Die-cast aluminium						
2 Connecting plates	Die-cast zinc						
– Seals	NBR						
Note on materials	RoHS-compliant						

Switching point

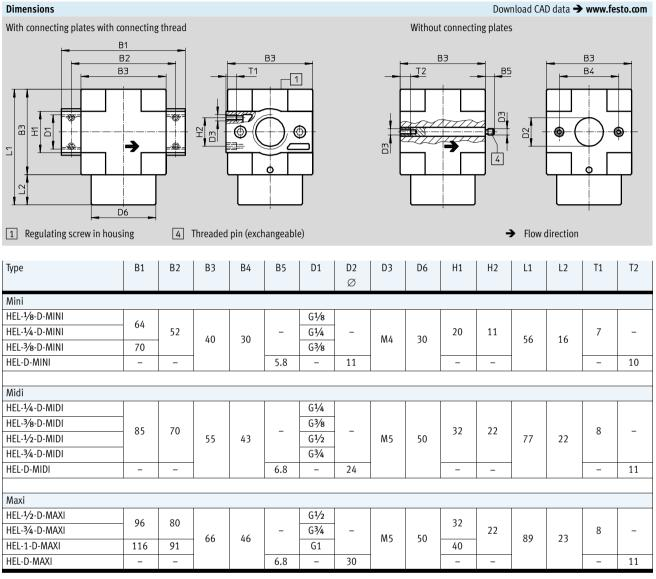
Pressure p as a function of time t



Soft-start valves HEL, D series, metal design



Technical data



[♦] Note: This product conforms to ISO 1179-1 and to ISO 228-1

Soft-start valves HEL, D series, metal design Technical data



Ordering data	a		
2/2-way valve	e, normally closed		
Size	Connection	Part No.	Туре
Without conn	ecting plates		
Mini	-	170690	HEL-D-MINI
Midi	-	170691	HEL-D-MIDI
Maxi	-	170692	HEL-D-MAXI
	·		·
Connecting p	lates with connecting thr	read	
Mini	G1/8	165076	HEL-1/8-D-MINI
	G1/4	165077	HEL-1/4-D-MINI
	G3/8	165078	HEL-3/8-D-MINI
Midi	G1/4	186521	HEL-1/4-D-MIDI
	G3/8	165079	HEL-3/8-D-MIDI
	G ¹ / ₂	165080	HEL-1/2-D-MIDI
	G3/4	165081	HEL-3/4-D-MIDI
Maxi	G ¹ / ₂	186522	HEL-1/2-D-MAXI
	G3/4	165082	HEL-3/4-D-MAXI
	G1	165083	HEL-1-D-MAXI

On-off valves HE, D series, polymer Product range overview D series service units, polymer



Туре		Size	Pneumatic connection	1	Pressure regulation range [bar]	Grade of filtration [µm]		
			G¹⁄⁄4	G½	0.5 7	5	40	
Service units				I	I.			
FRC		Mini	•	-	•	•	•	
Service unit cor	mbinations							
FRC-K		Mini	•	-	•	-	•	
LFR-K		Mini		-	•	-	•	
Individual devic	res							
Filter regulators LFR		Mini	•	-	•	•	•	
	Ψ							
Pressure regulators LR		Mini	•	-	•	-	-	
Pressure regulator combinations LRB-K		Mini	-	•	•	-	-	
On-off valves HE		Mini	•	-	-	-	-	

On-off valves HE, D series, polymer Product range overview D series service units, polymer



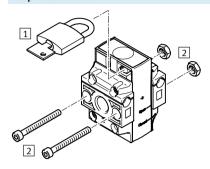
Туре	Size	Condensate drain		Pressure displa	у	Actuator lock	Regulating fund	→ Page/ Internet	
		Manual rotary	Semi-automatic	With pressure gauge	Without pressure gauge	Rotary knob with detent	With secondary venting	With retum flow function	
Service units			*						
FRC	Mini	•	•	•	-	•	•	•	frc
Service unit cor	mhinations								
FRC-K	Mini	•	-	•	-	•	•	•	frc
LFR-K	Mini	•	-	•	-	•	•	•	lfr
Individual devi	res								
Filter regulators LFR	Mini	•	•	•	•	•	•	•	lfr
Pressure regulators LR	Mini	-	-	•	•	•	•	•	lr
Pressure regulator combinations LRB-K	Mini	-	-	-	•	•	-	•	lrb
On official	Min:								22
On-off valves HE	Mini	-	-	-	•	-	-	-	32



On-off valves HE, D series, polymer Peripherals overview and type code

FESTO

Peripherals overview



Mou	Mounting attachments and accessories							
		→ Page/Internet						
1	Padlock	35						
	LRVS-D							
2	Socket head screw with hexagon nut for mounting with subsequent service unit (2 included in scope of delivery)	-						
	DIN 912-M4X40-8.8/DIN 934-M4-6AU							
-	Socket head screw for wall mounting (2 included in scope of delivery)	-						
	DIN 84-M4X45-4.8							

Type cod	e						
		HE	_	1/4	 DB]-[MINI
Basic f	unction On-off valve						
Pneum	atic connection Thread G ¹ / ₄						
Series DB	Series						
Size MINI							



On-off valves HE, D series, polymer Technical data

FESTO


Function



Flow rate 2,300 l/min

Temperature range −5 ... +50 °C

Operating pressure 0 ... 10 bar



- 3/2-way manual shut-off valve
- The switching position is recognisable
- Commercially available padlock can be used for security

General technical data					
Size	Mini				
Pneumatic connection 1, 2	G ¹ / ₄				
Design	On-off valve				
Actuation type	Manual				
Type of mounting	Inline installation				
	Via through-holes				
Assembly position	Any				
Air purity class at the output	Compressed air in accordance with ISO 8573-1:2010 [7:4:4]				
	Inert gases				
Valve function	3/2-way valve, double solenoid				
Actuator lock	Padlock (optional)				
Manual override	None				
Exhaust function	No flow control				
Type of control	Direct				
Sealing principle	Soft				

Flow rate characteristic values	low rate characteristic values						
Pneumatic connection 1, 2	G ¹ / ₄						
Standard nominal flow rate qnN1) [l/	min]						
In main flow direction 1 2	2,300						
In relief direction 2 3	700						
C value [l/s*bar]							
In main flow direction 1 2	6.3						
b value							
In main flow direction 1> 2	0.28						

¹⁾ Measured at p1 = 6 bar and Δp = 1 bar.



On-off valves HE, D series, polymer

Technical data



Operating and environmental conditions					
Size	Mini				
Operating pressure [bar]	0 10				
Operating medium	Compressed air in accordance with ISO 8573-1:2010 [7:4:4]				
	Inert gases				
Note on operating/pilot medium	Operation with lubricated medium not possible				
Ambient temperature [°C]	-5 +50				
Temperature of medium [°C]	-5 +50				
Corrosion resistance class CRC ¹⁾	1				

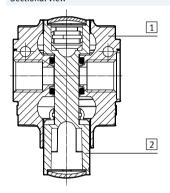
¹⁾ Corrosion resistance class CRC 1 to Festo standard FN 940070

Low corrosion stress. For dry indoor applications or transport and storage protection. Also applies to parts behind covers, in the non-visible interior area, and parts which are covered in the application (e.g. drive trunnions)

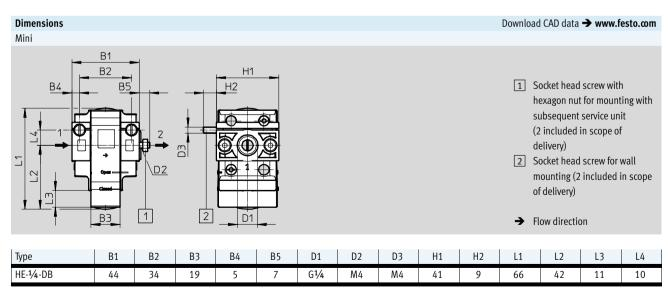
Weight [g]	
Size	Mini
On-off valve	66

Materials

Sectional view



On-off valve	Mini	
1 Housing	PA reinforced	
2 Piston spool	POM	
- Seals	FPM	
Note on materials	RoHS-compliant	



Ordering data			
Size	Connection	Part No.	Туре
Mini	G1/4	3563687	HE-1/4-DB-MINI

On-off/soft-start valves HE/HEE/HEP/HEL, D series



Ordering data − Plug socket MSSD Technical data → Int							
	Description	Electrical connection	Type of mounting cable connection	Part No.	Туре		
	For HEE	3-pin	Clamping screws	151687	MSSD-EB		
		4-pin	Insulation displacement technology	192745	MSSD-EB-S-M14		

Ordering data - Plug socket with cable KMEB Technical data → Internet: kmel							
	Description	Operating voltage range	Electrical connection	Switching status display	Cable length [m]	Part No.	Туре
//	For HEE	24 V DC	3-pin	LED	2.5	151688	KMEB-1-24-2,5-LED
					5	151689	KMEB-1-24-5-LED
The same of the sa					10	193457	KMEB-1-24-10-LED
		230 V AC	3-pin	-	2.5	151690	KMEB-1-230AC-2,5
					5	151691	KMEB-1-230AC-5

Ordering data - Il	luminating seal MEB-LD		Te	chnical data → Internet: meb
	Description	Operating voltage range	Part No.	Туре
	for plug socket with cable KMEB and plug socket	12 24 V DC	151717	MEB-LD-12-24DC
	MSSD-EB	230 V DC/AC ±10%	151718	MEB-LD-230AC
			•	

Ordering data - S	Silenœr U		Technical data → Internet: u
	Pneumatic connection	Part No.	Туре
	G ¹ / ₈	6841	U-1/8-B
	G ¹ / ₄	6842	U-1/4-B
	G3/8	6843	U-3/8-B
	G1/2	6844	U-1/2-B
	G3/4	6845	U-3/4-B
	G1	151990	U-1-B

Ordering data – Padlock LRVS-D								
	Weight [g]	Part No.	Туре					
	120	193786	LRVS-D					